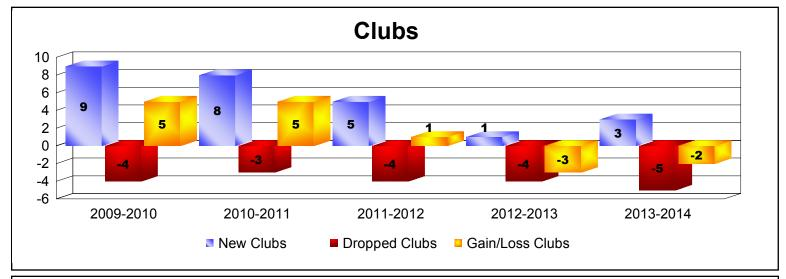
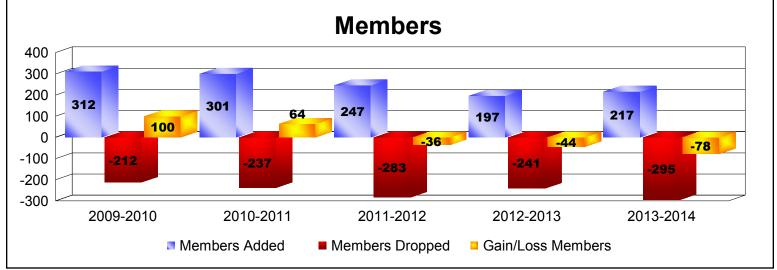
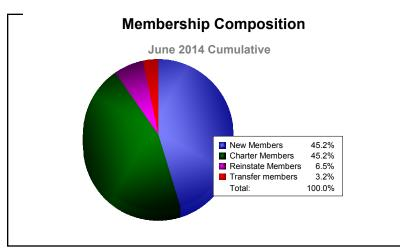
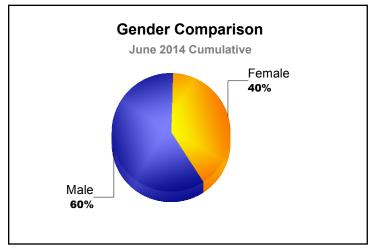
District 124 As of June 2014 Cumulative

Year	New Clubs	Dropped Clubs	Gain/ Loss Clubs	New Members	Charter Members	Reinstate Members	Transfer Members	Total Member Added	Total Members Dropped	Gain/ Loss Members
2009-2010	9	-4	5	88	220	2	2	312	-212	100
2010-2011	8	-3	5	81	189	29	2	301	-237	64
2011-2012	5	-4	1	92	126	24	5	247	-283	-36
2012-2013	1	-4	-3	136	29	26	6	197	-241	-44
2013-2014	3	-5	-2	98	98	14	7	217	-295	-78
Average	5	-4	1	99	132	19	4	255	-254	1









MBR0065 Page 1 of 1 9/2/2014 12:29:57PM